

ADVANCED SUBSIDIARY GCE MATHEMATICS

Decision Mathematics 1

QUESTION PAPER

Candidates answer on the printed answer book.

OCR supplied materials:

- Printed answer book 4736
- List of Formulae (MF1)

Other materials required:

• Scientific or graphical calculator

Monday 24 January 2011 Morning

Duration: 1 hour 30 minutes

4736

INSTRUCTIONS TO CANDIDATES

These instructions are the same on the printed answer book and the question paper.

- The question paper will be found in the centre of the printed answer book.
- Write your name, centre number and candidate number in the spaces provided on the printed answer book. Please write clearly and in capital letters.
- Write your answer to each question in the space provided in the printed answer book. Additional paper may be used if necessary but you must clearly show your candidate number, centre number and question number(s).
- Use black ink. Pencil may be used for graphs and diagrams only.
- Read each question carefully. Make sure you know what you have to do before starting your answer.
- Answer **all** the questions.
- Do **not** write in the bar codes.
- You are permitted to use a scientific or graphical calculator in this paper.
- Give non-exact numerical answers correct to 3 significant figures unless a different degree of accuracy is specified in the question or is clearly appropriate.

INFORMATION FOR CANDIDATES

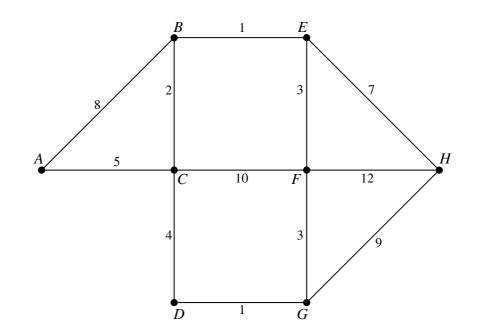
This information is the same on the printed answer book and the question paper.

- The number of marks is given in brackets [] at the end of each question or part question on the question paper.
- You are reminded of the need for clear presentation in your answers.
- The total number of marks for this paper is **72**.
- The printed answer book consists of **12** pages. The question paper consists of **8** pages. Any blank pages are indicated.

INSTRUCTION TO EXAMS OFFICER / INVIGILATOR

• Do not send this question paper for marking; it should be retained in the centre or destroyed.

1 In the network below, the arcs represent the roads in Ayton, the vertices represent roundabouts, and the arc weights show the number of traffic lights on each road. Sam is an evening class student at Ayton Academy (A). She wants to drive from the academy to her home (H). Sam hates waiting at traffic lights so she wants to find the route for which the number of traffic lights is a minimum.



(i) Apply Dijkstra's algorithm to find the route that Sam should use to travel from *A* to *H*. At each vertex, show the temporary labels, the permanent label and the order of permanent labelling.

[5]

In the daytime, Sam works for the highways department. After an electrical storm, the highways department wants to check that all the traffic lights are working. Sam is sent from the depot (D) to drive along every road and return to the depot. Sam needs to pass every traffic light, but wants to repeat as few as possible.

(ii) Find the minimum number of traffic lights that must be repeated. Show your working. [4]

Suppose, instead, that Sam wants to start at the depot, drive along every road and end at her home, passing every traffic light but repeating as few as possible.

(iii) Find a route on which the minimum number of traffic lights must be repeated. Explain your reasoning. [3]

2 Five rooms, *A*, *B*, *C*, *D*, *E*, in a building need to be connected to a computer network using expensive cabling. Rob wants to find the cheapest way to connect the rooms by finding a minimum spanning tree for the cable lengths. The length of cable, in metres, needed to connect each pair of rooms is given in the table below.

		Room				
		A	В	С	D	Ε
	Α	I	12	30	15	22
	В	12	-	24	16	30
Room	С	30	24	_	20	25
	D	15	16	20	-	10
	Ε	22	30	25	10	_

(i) Apply Prim's algorithm in matrix (table) form, starting at vertex *A* and showing all your working. Write down the order in which arcs were added to the tree. Draw the resulting tree and state the length of cable needed.

A sixth room, *F*, is added to the computer network. The distances from *F* to each of the other rooms are AF = 32, BF = 29, CF = 31, DF = 35, EF = 30.

- (ii) Use your answer to part (i) to write down a lower bound for the length of the minimum tour that visits every vertex of the extended network, finishing where it starts. Apply the nearest neighbour method, starting from vertex A, to find an upper bound for the length of this tour. [4]
- 3 (i) Explain why it is impossible to draw a graph with exactly four vertices of orders 1, 2, 3 and 3.

[1]

A *simple* graph is one in which any two vertices are directly connected by at most one arc and no vertex is directly connected to itself.

A connected graph is one in which every vertex is joined, directly or indirectly, to every other vertex.

A *simply connected* graph is one that is both simple and connected.

- (ii) Explain why there is no simply connected graph with exactly four vertices of orders 1, 1, 2 and 4.
- (iii) A connected graph has four vertices A, B, C and D, in which A, B and C have order 2 and D has order 4. Explain how you know that the graph is Eulerian. Draw an example of such a graph and write down an Eulerian trail for your graph.[3]

A graph has three vertices, A, B and C of orders a, b and c, respectively.

- (iv) What restrictions on the values of a, b and c follow from the graph being
 - (a) simple,
 - (**b**) connected,
 - (c) semi-Eulerian?

[3]

- 4 (i) Describe carefully how to carry out the first pass through bubble sort when we are using it to sort a list of *n* numbers into increasing order. State which value is guaranteed to be in its correct final position after the first pass and hence explain how to carry out the second pass on a reduced list. Write down the stopping condition for bubble sort. [5]
 - (ii) Show the list of six values that results at the end of each pass when we use bubble sort to sort this list into increasing order.

3 10 8 2 6 11

You do not need to count the number of comparisons and the number of swaps that are used.

[3]

[2]

Zack wants to cut lengths of wood from planks that are 20 feet long. The following lengths, in feet, are required.

3 10 8 2 6 11

- (iii) Use the first-fit method to find a way to cut the pieces.
- (iv) Use the first-fit decreasing method to find a way to cut the pieces. Give a reason why this might be a more useful cutting plan than that from part (iii). [2]
- (v) Find a more efficient way to cut the pieces. How many planks will Zack need with this cutting plan and how many cuts will he need to make? [2]

5 An online shopping company selects some of its parcels to be checked before posting them. Each selected parcel must pass through three checks, which may be carried out in any order. One person must check the contents, another must check the postage and a third person must check the address.

The parcels are classified according to the type of customer as 'new', 'occasional' or 'regular'. The table shows the time taken, in minutes, for each check on each type of parcel.

	Check contents	Check postage	Check address
New	3	4	3
Occasional	5	3	4
Regular	2	3	3

The manager in charge of checking at the company has allocated each type of parcel a 'value' to represent how useful it is for generating additional income. In suitable units, these values are as follows.

```
new = 8 points occasional = 7 points regular = 4 points
```

The manager wants to find out how many parcels of each type her department should check each hour, on average, to maximise the total value. She models this objective as

Maximise
$$P = 8x + 7y + 4z$$
.

- (i) What do the variables *x*, *y* and *z* represent?
- (ii) Write down the constraints on the values of *x*, *y* and *z*. [4]

[1]

[3]

The manager changes the value of parcels for regular customers to 0 points.

- (iii) Explain what effect this has on the objective and simplify the constraints. [2]
- (iv) Use a graphical method to represent the feasible region for the manager's new problem. You should choose scales so that the feasible region can be clearly seen. Hence determine the optimal strategy.

Now suppose that there is **exactly one hour** available for checking and the manager wants to find out how many parcels of each type her department should check in that hour to maximise the total value. The value of parcels for regular customers is still 0 points.

- (v) Find the optimal strategy in this situation.
- (vi) Give a reason why, even if all the timings and values are correct, the total value may be less than this maximum. [1]

Question 6 is printed overleaf.

6 Consider the following LP problem.

Minimise	2a - 4b + 5c - 30,
subject to	$3a + 2b - c \ge 10,$
	$-2a + 4c \leq 35,$
	$4a - b \leq 20,$
and	$a \leq 6, b \leq 8, c \leq 10.$

(i) Since $a \le 6$ it follows that $6 - a \ge 0$, and similarly for *b* and *c*. Let 6 - a = x (so that *a* is replaced by 6 - x), 8 - b = y and 10 - c = z to show that the problem can be expressed as

Maximise
$$2x - 4y + 5z$$
,
subject to $3x + 2y - z \le 14$,
 $2x - 4z \le 7$,
 $-4x + y \le 4$,
and $x \ge 0, y \ge 0, z \ge 0$. [3]

(ii) Represent the problem as an initial Simplex tableau. Perform two iterations of the Simplex algorithm, showing how each row was obtained. Hence write down the values of *a*, *b* and *c* after two iterations. Find the value of the objective for the original problem at this stage. [10]

BLANK PAGE



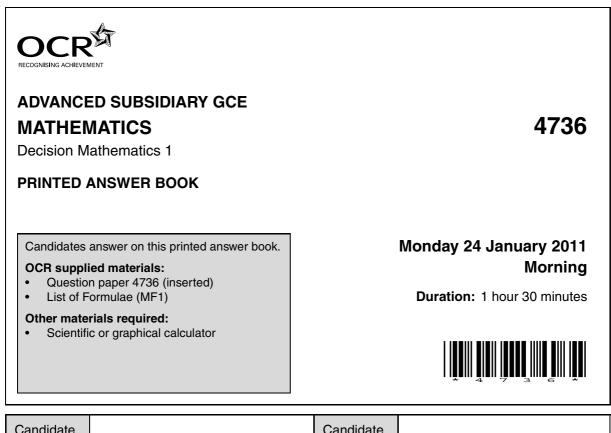
Copyright Information

OCR is committed to seeking permission to reproduce all third-party content that it uses in its assessment materials. OCR has attempted to identify and contact all copyright holders whose work is used in this paper. To avoid the issue of disclosure of answer-related information to candidates, all copyright acknowledgements are reproduced in the OCR Copyright Acknowledgements Booklet. This is produced for each series of examinations and is freely available to download from our public website (www.ocr.org.uk) after the live examination series. If OCR has unwittingly failed to correctly acknowledge or clear any third-party content in this assessment material, OCR will be happy to correct its mistake at the earliest possible opportunity.

8

For queries or further information please contact the Copyright Team, First Floor, 9 Hills Road, Cambridge CB2 1GE.

OCR is part of the Cambridge Assessment Group; Cambridge Assessment is the brand name of University of Cambridge Local Examinations Syndicate (UCLES), which is itself a department of the University of Cambridge.



Candidate forename Surname

Centre number	Candidate number		
---------------	------------------	--	--

INSTRUCTIONS TO CANDIDATES

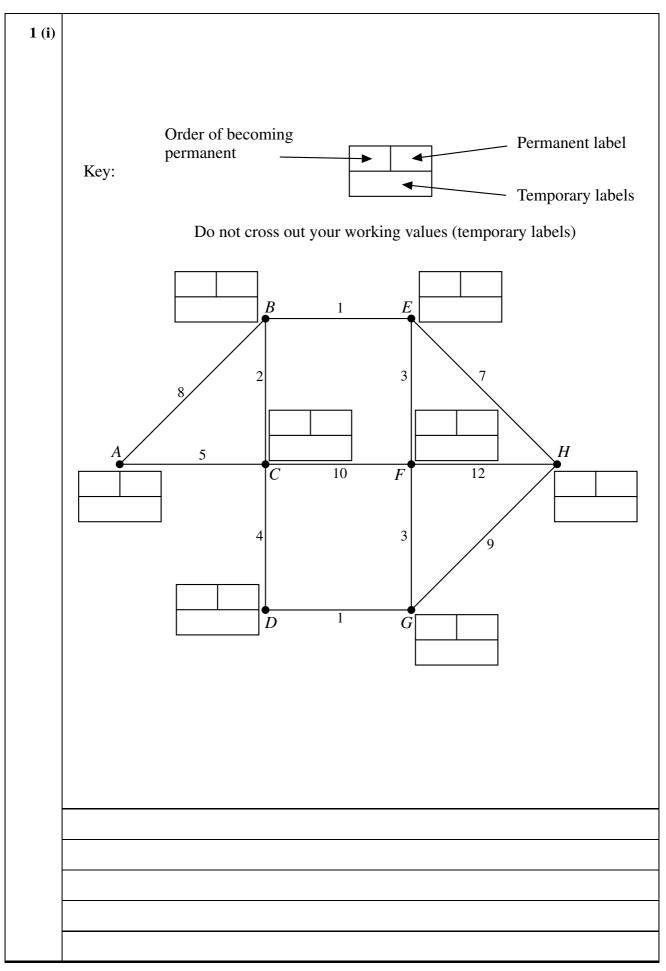
These instructions are the same on the printed answer book and the question paper.

- The question paper will be found in the centre of the printed answer book.
- Write your name, centre number and candidate number in the spaces provided on the printed answer book. Please write clearly and in capital letters.
- Write your answer to each question in the space provided in the printed answer book. Additional paper may be used if necessary but you must clearly show your candidate number, centre number and question number(s).
- Use black ink. Pencil may be used for graphs and diagrams only.
- Read each question carefully. Make sure you know what you have to do before starting your answer.
- Answer **all** the questions.
- Do **not** write in the bar codes.
- You are permitted to use a scientific or graphical calculator in this paper.
- Give non-exact numerical answers correct to 3 significant figures unless a different degree of accuracy is specified in the question or is clearly appropriate.

INFORMATION FOR CANDIDATES

This information is the same on the printed answer book and the question paper.

- The number of marks is given in brackets [] at the end of each question or part question on the question paper.
- You are reminded of the need for clear presentation in your answers.
- The total number of marks for this paper is 72.
- The printed answer book consists of 12 pages. The question paper consists of 8 pages. Any blank
 pages are indicated.



1 (ii)	
1 (iii)	

2 (i)									
2 (1)					Room				
			Α	B		D	E		
		A	_	12	30	15	22	•	
		В	12	_	24	16	30	-	
	Room	С	30	24	_	20	25	_	
		D	15	16	20	_	10	-	
		E	22	30	25	10	_	-	
				1	1	1	1		
-									
-									
-									
-						$\stackrel{A}{\bullet}$		<i>B</i> ●	
-									
-									
-					•		•		•
-					- C		D		Ē
-									
-									
2 (ii)									
-									
-									
ŀ									
-									
-									

4

3 (i) 3 (ii) 3 (iii) • • **3(iv)(a)** 3(iv)(b) 3(iv)(c)

5

-	
4 (i)	
4 (ii)	
• (11)	
1	

-	
4 (iii)	
4 (iv)	
4 (v)	

5 (i)	
5 (ii)	
5 (iii)	
5 (iv)	

(iv)	(continued)
5 (v)	
5 (vi)	

6 (i)	
6 (ii)	
U (II)	

6 (ii)	(continued)
-	
-	
-	
-	
-	
-	
-	
-	
-	
-	
-	
-	
-	
-	
-	
-	
-	
-	
-	
-	

6 (ii)	(continued)



Copyright Information

OCR is committed to seeking permission to reproduce all third-party content that it uses in its assessment materials. OCR has attempted to identify and contact all copyright holders whose work is used in this paper. To avoid the issue of disclosure of answer-related information to candidates, all copyright acknowledgements are reproduced in the OCR Copyright Acknowledgements Booklet. This is produced for each series of examinations and is freely available to download from our public website (www.ocr.org.uk) after the live examination series.

If OCR has unwittingly failed to correctly acknowledge or clear any third-party content in this assessment material, OCR will be happy to correct its mistake at the earliest possible opportunity.

For queries or further information please contact the Copyright Team, First Floor, 9 Hills Road, Cambridge CB2 1GE.

OCR is part of the Cambridge Assessment Group; Cambridge Assessment is the brand name of University of Cambridge Local Examinations Syndicate (UCLES), which is itself a department of the University of Cambridge.